Co-commissioned by Belfast Music Society (with funds from the Arts Council of Northern Ireland's Commissioning Programme for Creative Innovation), SOUND Festival Aberdeen, and New Music Dublin

Totemic

for viola & percussion (2020)

lan Wilson (1964)

PERCUSSION INSTRUMENTS:

- 3 DRUMS pitched A [10th below middle C], B [9th below middle C] and F [5th below middle C]
- 3 SMALL GONGS, different pitches
- 3 SUSPENDED CYMBALS, different sizes

BASS DRUM

VIBRAPHONE

ASSORTED BEATERS:

- Palms of hands
- ∀ Brushes
- Wooden Xylophone stick
- Hard Yarn Beater
- | Bow
- Soft Yarn Beater
- Chopsticks
- Medium Yarn Beater


Commissioned by Belfast Music Society with funds from the Arts Council of Northern Ireland's Commissioning Programme for Creative Innovation

Totemic

for viola & percussion (2020)


• Always move the bow in a circular motion on the string: the down-bow should travel in the direction of the nut/pegbox, the upbow in the direction of the bridge; the transition between up- and down-bow should be as smooth as possible. This circular motion can be of different amplitudes - the widest circle should go from touching the bridge to a few cm from the nut;

Ian Wilson





stop string with finger, not enough pressure for a sounding note


- the bow traverses the length of the string - emphasize these where possible
 - * Insert jeté notes now and then could be anywhere, but only RARELY (up to letter E)

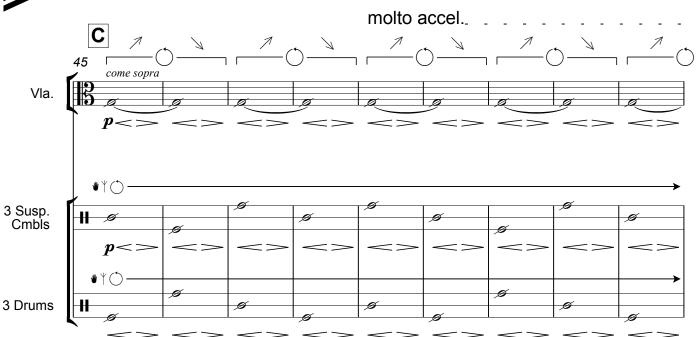



Play with fingers/palms/nails/knuckles in a circular motion to mimic violist's bow motion and sound (but not mimickingTOO closely) Improvise in terms of playing techniques as well as the order in which the drums are played and for how long individually (i.e. you don't need to keep to the shown note values). ALSO - USE FINGERS TO IMITATE/ANTICIPATE/ECHO VIOLA'S JETÉ NOTES



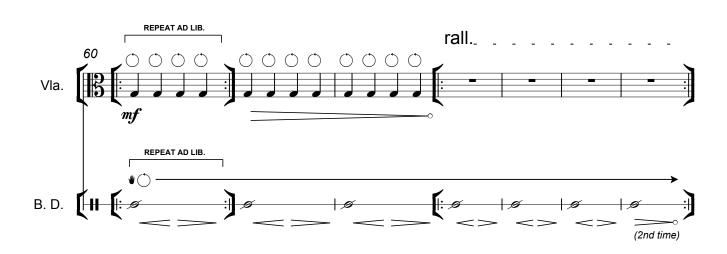









♣ Play with palms of both hand(s) in a circular motion to mimic viola (but not TOO closely) Use a wider dynamic range and greater variety in frequency of circuar motion than earlier





Use brush(es) - switch between different types & techniques - to improvise a similar circular motion to that previously used on drums with hand(s). Improvise in terms of playing tecniques as well as the order in which the gongs are played and for how long individually. Continue to change dynamics but not TOO much
































BLANK PAGE


























Meno mosso J = 60



















₱ Play with fingers/palms/nails/knuckles in a circular motion to mimic violist's bow motion and sound (but not mimickingTOO closely) Improvise in terms of playing techniques as well as the order in which the drums are played and for how long individually (i.e. you don't need to keep to the shown note values). ALSO - USE FINGERS TO IMITATE/ANTICIPATE/ECHO VIOLA'S JETÉ NOTES





Pochiss. meno mosso = 60

sul IV (sounds major 3rd lower)



resulting sound should be veiled & whispery, almost unpitched

