richard p john

Ballade

for solo piano (2022)

©2022 AUGUST TWO EDITIONS

performance notes:

Dynamics generally around *pp* to *mf*

Pedal at discretion of the performer, but there should sometimes be some overlap of sounds contrasting with silence.

The duration of the piece is multiples of five minutes between 5 and 30 minutes, decided upon by the performer or determined through chance procedures.

The score consists of one page of 6 timing sets (labelled a to f), with each set totalling 5 minutes in length, and three pages of 126 chords (events).

The piece can be played as a single work lasting lasting between 5 and 30 minutes, or as seperate pieces.

The player determines through choice or chance how many sets to play and in which order they will be played.

If all are sets are played, the work will be 30 minutes.

If more than one *set* is played, the time indications within each *set* need to be adjusted to accommodate its position within the time frame of the piece. For example, if the order of *sets* chosen is *e*, *b* and *a* (creating a 15 minute version), then the timings of *e*, *b* and *a* will be adjusted as on the following page:

е	b	а
00:00	05:30	10:00
00:05	05:40	10:15
00:10	06:00	10:25
00:15	06:05	10:45
00:20	06:15	10:50
00:35	06:20	11:00
00:40	06:30	11:05
00:45	06:40	11:10
00:55	06:45	11:15
01:25	06:55	11:20
02:00	07:45	11:30
02:30	08:15	11:40
03:10	08:20	11:50
03:20	08:25	11:55
03:30	09:05	12:05
03:35	09:20	12:10
03:40	09:30	12:20
03:45		12:40
04:35		13:15
		13:35
		14:10
		14:45
		14:50


The player determines through choice or chance on which event to begin.

Pages are then read in standard order following the first *event* played, left to right, top to bottom, with each *event* coinciding with each new timing.

In a 30 minute version of the work, not every event will be played.


If the last notated *event* on the final page is reached before the end of the piece, the player then proceeds to the first *event* of the first page and continues similarly - left to right, top to bottom.


In order to perform the work, it will likely be helpful for the performer to indicate above each *event* the timing of that *event*. For example, if it is decided that the work will start with the third *event* on *event* page 2, and begins with timing *set c*, then the score could be annotated as follows:



(sets)

a	b	С	d	е	f
00:00	00:30	00:00	00:05	00:00	00:05
00:15	00:40	00:05	00:10	00:05	00:20
00:25	01:00	00:15	00:15	00:10	00:40
00:45	01:05	00:25	00:20	00:15	01:10
00:50	01:15	00:30	00:25	00:20	01:30
01:00	01:20	00:55	00:35	00:35	02:10
01:05	01:30	01:15	00:40	00:40	02:35
01:10	01:40	01:20	00:45	00:45	02:45
01:15	01:45	01:55	00:55	00:55	02:55
01:20	01:55	0200	01:40	01:25	03:00
01:30	02:45	02:05	01:45	02:00	03:40
01:40	03:15	02:15	02:45	02:30	03:55
01:50	03:20	02:30	03:15	03:10	04:05
01:55	03:25	02:35	03:25	03:20	04:10
02:05	04:05	02:40	03:30	03:30	04:25
02:10	04:20	03:10	03:55	03:35	04:40
02:20	04:30	04:05	04:10	03:40	04:45
02:40		04:10	04:25	03:45	04:55
03:15		04:20	04:50	04:35	
03:35		04:30			
04:10		04:40			
04:45		04:50			
04:50		04:55			







RICHARDPJOHN.CO.UK ©2021 AUGUST TWO EDITIONS